
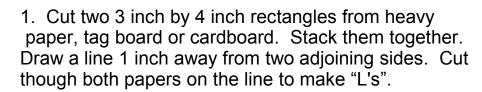

Tofu Ling Art Activity

Instant Picture Finders

We can make instant pictures by framing scenery we see with our eyes. To have fun with this, we'll make some paper picture framers.







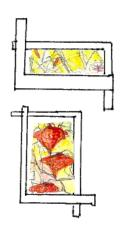
2. Flip one "L" over and down. Then flip sideways to make a picture frame.



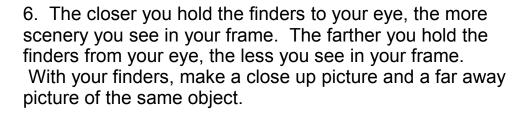
3. Hold the frame by the overlapping corners. Look through the window in the frame. Name what you see.



4. Practice changing the shape of your frame by sliding the finders closer together; top to bottom, or side to side. Make the window rectangular or square.




5. Turn your finders to a vertical position. See how the picture looks different now. Turn the finder a different direction. Now slide the finders in and out.





7. Describe what your eyes see in the close up picture. Describe how the distant picture is different. Experiment with other pictures in your finder.



8. Draw a close up picture. Draw a far away picture.